2021-2022 School Performance Reports

Academic Committee: April 11, 2023

Board of Education Meeting: April 24, 2023

Kent Bania, Superintendent of Schools

Janine Loconsolo, Assistant Superintendent of Schools: Curriculum and Instruction





2021-2022 School Performance Reports

- The School Performance Reports reflect the New Jersey Department of Education's (NJDOE) commitment to proving parents, students, and school communities with a large variety of information about each school and district.
- These reports can be used as a tool to help evaluate whether all students have equitable access to high quality education.
- Communities are encouraged to use these reports to learn more, start conversations, and engage.
- Along with the detailed School Performance Reports for each school, district, and state, Summary Reports for each school and district are also available.



2021-2022 Report Updates

- The 2021-2022 reports include nearly all data that was previously reported prior to the COVID-19 pandemic, such as assessment results and accountability data.
- However, the 2021-2022 reports will not include student growth data as measured by median student growth percentiles (mSGPs)
 - The NJDOE plans to resume reporting mSGPs for the 2022-2023 school year.
- As data over the last three years was impacted by the pandemic in various ways, the NJDOE does recommend caution in comparing data from year to year.

What Kinds of Information Do the School Performance Reports Include?

The New Jersey School Performance Reports contain hundreds of data points about schools and districts across New Jersey including:

- ✓ School and district overviews
- ✓ Demographic information
- ✓ Student growth*
- ✓ Academic achievement
- College and career readiness

- ✓ Graduation and postsecondary information
- ✓ School climate and environment
- ✓ Staff information
- ✓ School Accountability
- ✓ School and district narrative information



^{*}Student growth data is not available for the 2021-2022 school year due to the lack of assessment results for the 2019-2020 and 2020-2021 school years.



The School Performance Reports reflect the New Jersey Department of Education's commitment to providing parents, students and school communities with a large variety of information about each school and district. These reports can be used as a tool to help evaluate whether all students have equitable access to high quality education. We encourage you to use these reports to learn more, start conversations, and engage.

What's New:

• 2021-2022 reports released April 2023.

Questions about reports? Contact reportcard@doe.nj.gov

Search by County, School Name, District, or Zip Code

Schools A-Z

Districts A-Z

State Report

Q

NJschooldata.org







NUTLEY PUBLIC SCHOOLS	HOME CALENDAR 1.	DISTRICT V SCHOOLS V PARE	NTS V STUDENTS V STAFF V		
DEPARTMENTS ~	BOARD OF EDUCATION ~	SUPERINTENDENT ~	BUSINESS OFFICE ~		
Athletics	About the Board of Education	Bio	Business Office Staff		
Career & Technical Education	Board Goals	District Goals	Buildings and Grounds		
Fine & Performing Arts	Members of the Board of	Strategic Plan	Payroll		
Health & Physical Education	Education		Transportation		
Language Arts	Roles and Responsibilities		Forms		
Mathematics	Upcoming Meetings		Use of School Buildings		
School Counseling	2019 Meetings	CURRICULUM AND INSTRUCTION ~	EMPLOYMENT ~		

Health & Physical Education	Education		Transportation
Language Arts	Roles and Responsibilities		Forms
Mathematics	Upcoming Meetings		Use of School Buildings
School Counseling	2019 Meetings	CURRICULUM AND INSTRUCTION ~	EMPLOYMENT ~
Science	2020 Meetings	Curriculum	Affirmative Action
Social Studies	Meeting Videos	Elementary/Secondary	Human Resources
Special Services	Budgets	Education Acts	Employee Benefits
Technology & Library Media	Policies	2. Office of Curriculum & Instruction	Job Postings
World Languages & ESL		Mentoring	Internal Postings HARASSMENT, INTIMIDATION,
		11 Chromebook Handbook	BULLYING
tlevschools org/district/curriculum	andinatoriation)	NHS Program of Studies	

Curriculum And Instruction Resources

- Spring 2022 NJSLA Parent Guide
- 22-23 District Assessment Calendar
- NJ Student Learning Standards
 - o 2021 Diversity and Inclusion Legislation Information
- AchieveNJ
- NJ Student Learning Assessment (NJSLA)
- NJDOE Digital Item Library
- NJSLA Interpretation Guide (2022)
- NJ Graduation Requirements
- 2020 Health/PE Standards
- Chapter 27 Emergency Virtual or Remote Instruction Programs (Draft Plan)

Nutley Parent Academy Catalog And Recordings

- · 2021-2022 Parent Night Catalog and Recordings
- 2022-2023 Parent Night Catalog and Recordings

NJ School Performance Reports

- 21-22 NJDOE School Performance Reports- Nutley
- 20-21 NJDOE School Performance Reports- Nutley
- 19-20 NJDOE School Performance Reports Nutley
- 18-19 NJDOE School Performance Reports- Nutley

Board Presentations

- 2021-2022 NJDOE Performance Reports Presentation (April 24, 2023)
- Spring 2022 NJ Student Learning Assessment Data Presentation (October 17, 2022)
- Fall 2021 Start Strong Assessment Data Presentation (January 31, 2022)
- 2018-2019 Student Assessment Data Presentation (September 23, 2019)
- 2017-2018 NJDOE Performance Report Presentation (April 29, 2019)
- 2017-2018 Student Assessment Data Presentation (October 1, 2018)

Where to find this presentation and others on our website...

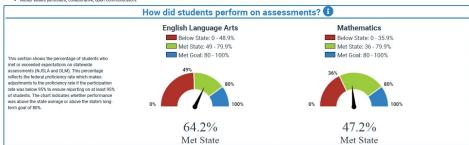


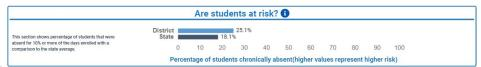
21-22 Performance Reports: Summary Reports



District Highlights Reported by the District:

- · Nutley values challenges that foster curiosity, growth, and confidence.
- · Nutley values safe, inspirational communities, as well as respectful, supportive, resourceful, and independent citizens.
- · Nutley values persistent, collaborative, open communicators.

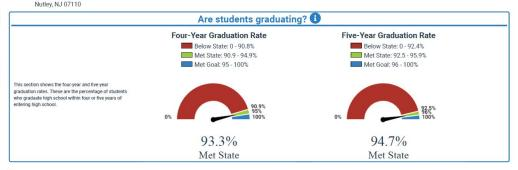


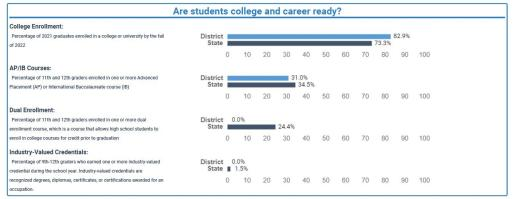




21-22 Performance Reports: Summary Reports









21-22 Performance Reports: Detailed Reports

School Year 2021-2022 \$ Home Take Feedback Survey **Download Data** S Language: Eng Resource Documents * **Contact Us** Nutley Public School District (13-3750) Search School/District Jump to: County: Essex Superintendent: Mr. Kent Bania How to use this report 315 Franklin Ave District: Nutley Public School District District Website Memorial State Report View larger map 315 Franklin Avenue 973-661-8798 Summary Report Cucina 355 W Second Floor Search Another School/District Nutley, NJ 07110 315 Franklin Ave. Nutley, NJ 07110 PK-12 Total Students **Grades Offered** Notes from the New Jersey Department of Education: Due to a data submission issue, the 2021-2022 AP/IB information and Dual Enrollment sections do not accurately reflect the student enrollment. Please contact the district for more information. Keyboard shortcuts Map data @2023 Terms of Use Report a map error **Overview &** Demographics ▼ Student Academic College and Career Graduation/ Climate and Staff ▼ Per-Pupil Accountability ▼ Narrative ▼ Growth ▼ Readiness * Postsecondary ▼ Environment ▼ Expenditures * Resources * Achievement ▼

Report Key: * Data is not displayed in order to protect student privacy ** Accountability calculations require 20 or more students N No Data is available to display † This indicates a table specific note, see note below table

Overview

The School Performance Reports reflect the New Jersey Department of Education's (NJDOE) commitment to providing parents, students, and school communities with a large variety of information about each school and district. These reports can be used as a tool to help evaluate whether all students have equitable access to high quality education. We encourage you to use these reports to:

- . Learn more about the school and the district
- Start conversations with school community members and ask questions
- . Engage with school communities to identify where schools are doing well and where they can improve

Important Notes for 2021-22 Reports:

The 2021-22 School Performance Reports include nearly all data that was previously reported prior to the COVID-19 pandemic, such assessment results and accountability data. However, the 2021-22 reports will not include student growth as measured by median student growth percentiles (mSGPs) because individual student growth percentiles (SGPs) were not calculated for the 2021-22 school year due to lack of prior test results for the 2019-20 and 2020-21 school years. The student growth section of the reports will include a link to an alternate measure of academic progress that will be used for accountability determinations for the 2021-22 school year.

As data over the last three years was impacted by the pandemic in various ways, the NJDOE recommends caution in comparing data from year to year.



21-22 Performance Reports: Detailed Reports

Overview & Demographics + Student Academic College and Career Graduation/ Climate and Staff + Per-Pupil Accountability +
Resources + Growth + Achievement + Readiness + Postsecondary + Environment + Expenditures +

English Language Arts Assessment - Performance By Grade: Grade 3



This table shows performance on the English Language Arts (ELA) section of the New Jersey Student Learning Assessment (NJSLA). The performance results in this table include all students that took the NJSLA assessment, which includes students that were enrolled less than half a year.

Student Group	Valid Scores	District Mean Scale Score	State Mean Scale Score	% Level 1: Did not yet meet expectations	% Level 2: Partially met expectations	% Level 3: Approached expectations	% Level 4: Met expectations	% Level 5: Exceeded expectations	% of testers met or exceeded expectations	State: % of testers met or exceeded expectations
Districtwide	300	756	740	6%	15%	21%	51%	7%	58%	42%
White	157	752	750	8%	16%	20%	51%	5%	56%	52%
Hispanic	80	752	724	6%	19%	23%	48%	5%	53%	28%
Black or African American	*	768	722	0%	10%	30%	50%	10%	60%	26%
Asian, Native Hawaiian, or Pacific Islander	37	778	771	3%	3%	24%	51%	19%	70%	71%
American Indian or Alaska Native	*	*	745	*	*	*	٠	*	*	45%
Two or More Races	16	759	748	0%	13%	13%	75%	0%	75%	50%
Female		762	745	5%	11%	19%	56%	9%	65%	47%
Male	*	750	735	7%	19%	23%	47%	4%	51%	38%
Non-binary/undesignated gender	*	*	*	*	*	*	*	*	*	*
Economically Disadvantaged Students	30	750	720	7%	17%	27%	47%	3%	50%	24%
Non-Economically Disadvantaged Students	270	757	751	6%	14%	20%	52%	7%	59%	52%
Students with Disabilities	55	732	709	15%	29%	24%	31%	2%	33%	17%
Students without Disabilities	245	762	746	4%	11%	20%	56%	8%	64%	47%
English Learners	10	708	704	30%	30%	30%	10%	0%	10%	13%
Non-English Learners	290	758	744	6%	14%	21%	53%	7%	60%	46%
Homeless Students	*	*	707	*	*	*	*	*	*	18%
Students in Foster Care	*	*	708	*	*	*		*	*	16%
Military-Connected Students	*	*	737	*	*	*	*	*	*	40%
Migrant Students	*	*	691		*	*	*	*	*	24%



Helpful Links...

- NJDOE Performance Reports
- FAQs of Performance Reports
- Summary Report Guide
- <u>Detailed Report Guide</u>
- Video Tutorial
- Feedback Survey from NJDOE: https://www.surveymonkey.com/r/2021-22SPR

2021-2022 School Performance Reports

Academic Committee: April 11, 2023

Board of Education Meeting: April 24, 2023

Kent Bania, Superintendent of Schools

Janine Loconsolo, Assistant Superintendent of Schools: Curriculum and Instruction

